

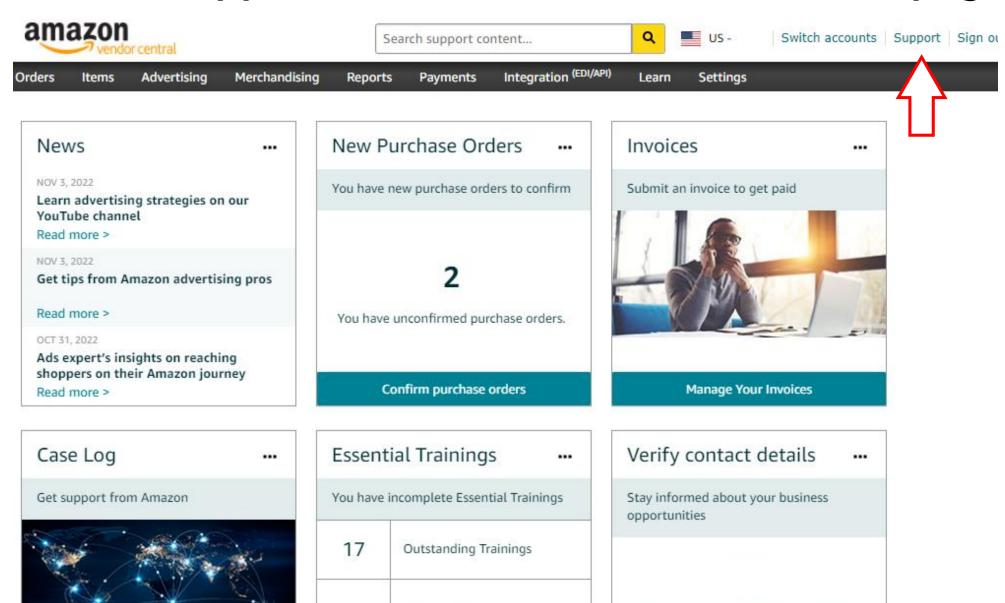
# How to Submit OEKO-TEX ASINs in Amazon's Vendor Central

Eligible Certifications: MADE IN GREEN and STANDARD 100



### 1. Click 'Support' on the Vendor Central Homepage





All available Essential

days since you verified your contact

### 2. Scroll to the bottom and click 'Contact Us'



#### Help View all help topics

Product Management

Shipping

Electronic Data Interchange (EDI)

Private Brands

Dispute Management

Vendor Orientation

Product Compliance

Invoices

Direct Fulfillment

Contact Us

Marketing and Promotions

Policies and Agreements

Vendor Setup

Images and Video

Account Management

Reports

CoOp

Amazon Vine

Need More Help?

Purchase Orders

Vendor Operational Performance (Chargebacks)

A+ Content

Returns

**Product Preparation Requirements** 



Watch videos, walkthroughs, and tours of popular tools.

View training

Resource center

Find manuals, guides, and templates for everyday operations.

View resource center

Case log

Read messages between you and an associate.

View case log

Still need help?

Let us know how we can assist you.

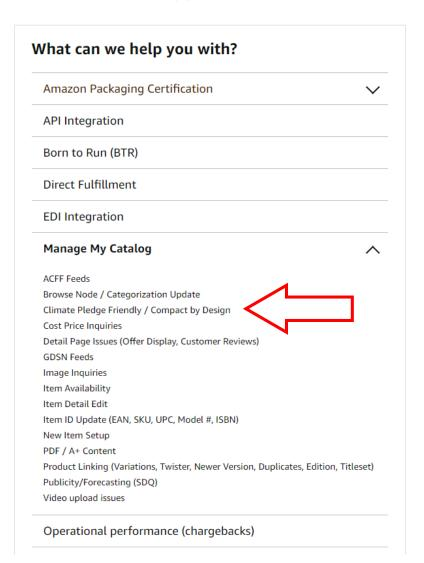


# 3. Under the 'Manage My Catalog' dropdown, click 'Climate Pledge Friendly / Compact by Design'



← Back to Support

Contact Amazon support

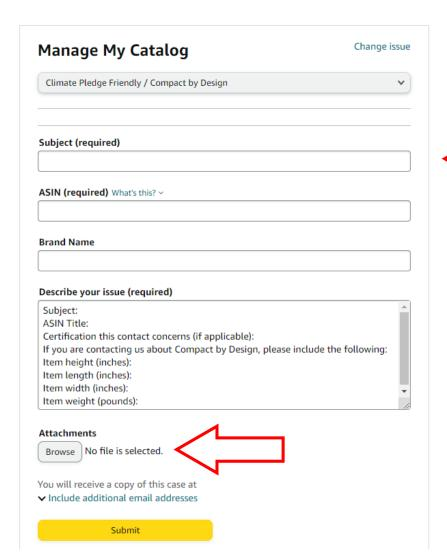


## 4. Fill out the form, attach this product template (completed with your ASINs), and click Submit.



← Back to Support

Contact Amazon support





**Pro tip:** Include the certification name in the 'Subject' field. If you have both STANDARD 100 and MADE IN GREEN products, submit one contact form and product list for each.

### Resources | Scan a code below to learn more!



All Climate Pledge Friendly Program Information



Click here

**Product List Template** 



Click here

Certifications



Click here

Shop CPF Products



Click here

